

ECW160



Cloud5 2x2 Outdoor

Cloud Managed 11ac Wave 2 2×2 Outdoor Wireless Access Point

Overview

EnGenius Cloud Managed 11ac Wave 2 2×2 Outdoor Wireless Access Point ECW160 supports MU-MIMO wireless connection, providing up to 867 Mbps in the 5 GHz band and 400 Mbps in the 2.4 GHz band. Its IP67-rated weatherproof and dustproof housing withstands harsh environments, and its Mesh Wireless Support simplifies setup and self-heals. The EnGenius Cloud App allows remote management of an unlimited number of APs.



Features & Benefits

- 11ac Wave 2 Wireless Speeds to 867Mbps on 5GHz; to 400Mbps on 2.4GHz
- IP67-Rated Weatherproof & Dustproof Housing Withstands Harsh Environments
- Dual-Radio MU-MIMO Improves Performance & Expands User Capacities
- Beamforming Optimizes Antenna Signal, Reception & Reliability for Clients

- Four (4) Detachable 5dbi High-Gain, 360° SMA-Type Antennas
- Quick-scan device register & configuration and remote monitoring & troubleshooting
- Cloud manage an unlimited number of APs from anywhere with the EnGenius Cloud App
- Mesh Wireless Support simplifies setup, optimizes signals & self-heals

Technical Specifications

Technical Specifications	
Standards	
IEEE 802.11b/g/n on 2.4 GHz	
IEEE 802.11a/n/ac on 5 GHz	
IEEE 802.3 u/ab	
IEEE 802.3az	
Antenna	
2 x 2.4 GHz: 5 dBi(External Omni-Directional)	
2 x 5 GHz: 5 dBi(External Omni-Directional)	
Physical Interfaces	
1 x GE Port (PoE+)	
LED indicators	
1 x Power	
1 x LAN	
1 x 2.4 GHz	
1 x 5 GHz	
Power Source	
Power-over-Ethernet: 802.3af/at Input	
Active Ethernet (PoE)	
Maximum Power Consumption	
12.6W	
Wireless & Radio Specifications	
Operating Frequency	
Dual-Radio Concurrent 2.4 GHz & 5 GHz	

Operation Modes

Managed mode: AP, AP Mesh, Mesh

Frequency Radio

2.4 GHz: 2400 MHz ~ 2482 MHz

5 GHz: 5150 MHz ~ 5250 MHz, 5250 MHz ~ 5350 MHz, 5470 MHz ~ 5725 MHz, 5725 MHz ~ 5850 MHz

5725 MHz ~ 5850 MHz

Up to 23 dBm on 2.4 GHz

Up to 23 dBm on 5 GHz

(Maximum power is limited by regulatory domain)

Radio Chains

2 × 2:2

SU-MIMO

Two(2) spatial stream Single User (SU) MIMO for up to 400 Mbps wireless data rate with VHT40 bandwidth to a 2x2 wireless device under the 2.4GHz radio.

Two(2) spatial stream Single User (SU) MIMO for up to 867 Mbps wireless data rate with VHT80 to a 2x2 wireless device under the 5GHz radio.

MU-MIMO

Two (2) Spatial Stream MU-MIMO up to 867 Mbps wireless data rate for transmitting to two (2) streams MU-MIMO capable wireless devices under 5GHz simultaneously.

Supported Data Rates

2.4 GHz: Max 400 (MCS0 to MCS11, NSS = 1 to 2)

5 GHz: Max 867 (MCS0 to MSC11, NSS = 1 to 2)

802.11b: 1, 2, 5.5, 11

802.11a/g: 6, 9, 12, 18, 36, 48, 54

802.11n: 6.5 to 300 Mbps (MCS0 to MCS15) (Additional 25% bandwidth when enabling 256-QAM uner HT40)
802.11ac: 6.5 to 867 Mbps (MCS0 to MCS9, NSS = 1 to 2)
Supported Radio Technologies
802.11a/g/n/ac: Orthogonal Frequency-Division Multiplexing (OFDM)
802.11b: Direct-Sequence Spread Spectrum (DSSS)
802.11n/ac: 2×2 MIMO with 2 Streams
Channelization
802.11ac Supports Very High Throughput (VHT)—VHT 20/40/80 MHz
802.11n Supports High Throughput (HT)—HT 20/40 MHz
802.11n Supports High Throughput (HT) Under the 2.4 GHz Radio—HT 40 MHz (256-QAM)
802.11n/ac Packet Aggregation: A-MPDU, A-SPDU
Supported Modulation
802.11ac: BPSK, QPSK, 16-QAM, 64-QAM, 256-QAM
802.11a/g/n: BPSK, QPSK, 16-QAM, 64-QAM
802.11b: BPSK, QPSK, CCK
DFS Certification
CE
Max Concurrent User
128 Per radio
Client Balancing
Yes
Auto Channel Selection
Yes
Management Features
Multiple BSSID
8 SSIDs on both 2.4GHz and 5GHz bands

VLAN Tagging

Supports 802.1q SSID-to-VLAN Tagging

Cross-Band VLAN Pass-Through

Management VLAN

Spanning Tree

Supports 802.1d Spanning Tree Protocol

QoS (Quality of Service)

Compliance With IEEE 802.11e Standard

WMM

SNMP

v1, v2c, v3

MIB

I/II, Private MIB

Fast Roaming

802.11r/k

Wireless Security

WPA2-PSK

WPA2-Enterprise

WPA3-PSK

WPA3-Enterprise

Hide SSID in Beacons

Technical Specifications

Wireless STA (Client) Connected List	
Client Isolation	
Client Access Control	
Interface	
IPv4, IPv6	
Local Web Access	
Supports HTTP or HTTPS	
Environmental & Physical	
Temperature Range	
Operating: -4°~140°F/-20°C~60°C	
Storage: -40F°~176°F/-40°C~80°C	
Humidity (non-condensing)	
Operating: 90% or less	
Storage: 90% or less	
IP Rating(Outdoor only)	
IP67	
Surge Protection (Outdoor only)	
1KV	
ESD Protection(Outdoor only)	
Contact: 4KV Air: 8 K	
Dimensions & Weight	
Weight	
829.5 g	
Dimensions	
111.2 x 173.6 x 32.29 mm	
Package Contents	

Package Contents

	1	_	ECW1	60	Cloud	Managed	Outdoor	Access	Point
--	---	---	------	----	-------	---------	---------	--------	-------

2 – Pole-Mounting Brackets

1 – Wall-Mount Screw Set

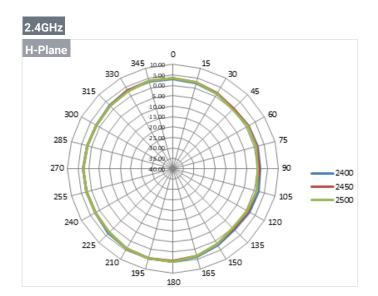
2 – 2.4GHz 5dBi SMA Antennas

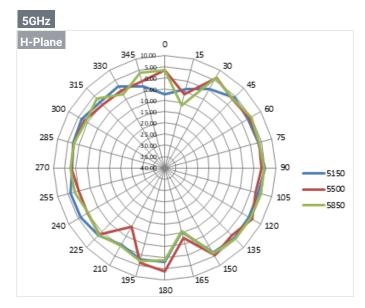
2 – 5GHz 5dBi SMA Antennas

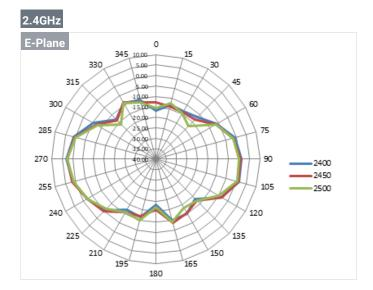
1 – Quick Installation Guide

Compliance Regulatory Compliance FCC CE IC

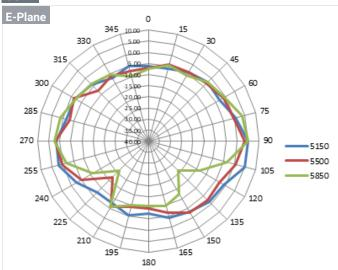
Antennas Patterns








5GHz



Hardware Overviews



EnGenius Technologies | Costa Mesa, California, USA

Emaill: support@engeniustech.com Website: www.engeniustech.com Local contact: (+1) 714 432 8668

EnGenius Networks Singapore Pte Ltd. | Singapore Emaill: techsupport@engeniustech.com.sg Website: www.engeniustech.com/apac/ Local contact: (+65) 6227 1088

EnGenius Technologies Canada | Ontario, Canada

Email: support@engeniustech.com Website: www.engeniustech.com Local contact: (+1) 905 940 8181

EnGenius Networks Dubai | Dubai, UAE

Emaill: <u>support@engenius-me.com</u> Website: <u>www.engeniustech.com/apac/</u> Local contact: (+971) 4 339 1227 EnGenius Networks Europe B.V. | Eindhoven, Netherlands

Email: support@engeniusnetworks.eu Website: www.engeniustech.com/eu/ Local contact: (+31) 40 8200 887

恩碩科技股份有限公司 | Taiwan, R.O.C.

Email: sales@engeniustech.com.tw Website: www.engeniustech.com/tw/ Local contact: (+886) 933 250 628

Features and specifications subject to change without notice. Trademarks and registered trademarks are the property of their respective owners. These limits are designed to provide reasonable protection against harmful interference in a residential installation. This equipment generates, uses, and can radiate radio frequency energy and, if not installed and used in accordance with the instructions, may cause harmful interference to radio communications. Operation of this equipment in a residential area is likely to cause harmful interference in which case the user will be required to correct the interference at his/her own expense. Prior to installing any surveillance equipment, it is your responsibility to ensure the installation is in compliance with local, state and federal video and audio surveillance and privacy laws. Version 1.1 06/13/2024

